



Dental Solicitation Data Review

Jonathan O'Reilly
Director of Fraud Analytics
Data and Technology Division



Agenda

- 1. Background
- 2. Review Methodology
- 3. Review Findings
- 4. Recommended Actions
- 5. Q&A




1. Background

-What is solicitation and why is it a problem?

-What are some ways solicitation transpires?


-How does OIG enforce solicitation?



Texas Occupations Code

 It is an offense for someone to offer or pay remuneration to or from another for securing or soliciting a patient or patronage for or from a person licensed, certified, or registered by a state health care regulatory agency.

Texas Occupations Code § 102.001 (Soliciting Patients; Offense)




Texas Government Code

 Soliciting activities of providers in the Medicaid or CHIP programs is restricted.

Texas Government Code § 531.02115 (Marketing Activities by Providers Participating in Medicaid or Child Health Plan Program)

 Managed Care Organizations are required to establish guidelines that restrict their soliciting activities.


Tex. Gov't Code § 533.008 (Marketing Guidelines)



Texas Administrative Code

 Knowingly offers to pay or agrees to accept, directly or indirectly, overtly or covertly, any remuneration in cash or in kind to or from another for securing or soliciting a patient of patronage for or from a person licensed, certified, or registered by a state health care regulatory agency...

Texas Administrative Code § 371.1669 (Self-Dealing)




MPI Solicitation Cases

FY17 to Date:

- 22% of dental investigations have solicitation as a component of concern.
- Many Non-Appropriate Billing and Billing for Services Not Rendered investigations also include suspected solicitation.
- Solicitation Referrals:
 - 75% of cases referred by Public/Anonymous.
 - 11% of cases referred by Provider.
 - 8% of cases referred by DMOs.


OIG Fraud Hotline: 800-436-6184



Examples from the Field

Example 1:

Dentist pays cash to "marketer" who is also a Medicaid recipient to make contact with other Medicaid recipients in neighborhood and offer cash or gift cards for bringing Medicaid enrolled children to dentist office.




Examples from the Field

Example 2:

"Marketer" uses neighborhood Facebook pages and posts messages that parents of Medicaid children can receive cash or gift cards for bringing children to office. Parents contact the Marketer online and are given Marketer's phone number so that the marketer can arrange an office visit. Parents bring children to dentist and marketer is paid cash by dentist office.

OIG Fraud Hotline: 800-436-6184

a




Sanctions

 The Texas Human Resources Code and the Texas Medicaid Rules allow penalties to be assessed against providers who solicit patients.

Texas Human Resources Code § 32.039 and 1 Texas Administrative Code § 371.1715


- Penalties:
 - Administrative penalty twice the amount paid, if any, as a result of the violation, PLUS
 - Up to \$10,000 for each violation



Other Sanctions

- Provider education
- Exclusion from program
- Investigation may uncover billing patterns that violate program rules
- Disciplinary action from Board


OIG Fraud Hotline: 800-436-6184



2. Review Framework

-How can we use data to inform the dental solicitation issue?


-How can we use data to identify providers that may warrant closer review?



Aspects of Claims Data

- Dental solicitation is not notated in claims data
- We can see when clients switch providers (main component)
- We can see other interesting billing patterns (additional components)
- We can see outliers that stand out from the pack

OIG Fraud Hotline: 800-436-6184




Components for Analysis

Main Component

Clients receiving services from multiple providers

Additional Components


- Post-switch billing patterns.
- High volume of first visits for switched clients for a given date of service.
- Prior IG case history.
- Prior DMO-SIU referral history.



Five Ws (and 1 H)



Image Source: Workfront




Review Scope

Who?

- Medicaid Dental billing providers (groups and individuals)
- Non-specialists (no ortho, endo, perio)
- N=5,393 billing providers

What?

- Medicaid claims/encounters dental data
- TSBDE licensure file
- OIG case history
- DMO-SIU referrals




Review Scope

Where?

- Statewide
- Analyze results by metro area

When?

- Dates of Service SFY18
- September 1, 2017 August 31, 2018




Review Scope



- Program violation
- May be precursor to other types of fraud, waste, or abuse

How?

- Statistical software package
- Integrating several metrics into a scoring method
- Notate line level data to associate clients with particular metrics




Framing the Data

- Claims data in its raw form is too detailed to analyze
 - Don't need to know every service
 - Primary interest is the occurrence and longevity of the interaction(s)

Client	Date of Service	Provider	Procedure Code	Tooth	Surface1	Surface2	Surface3	Paid Amt
1234567	10/16/2017	Dr. John Doe	D2391	20	0			\$ 82.40
1234567	10/16/2017	Dr. John Doe	D2391	29	0			\$ 82.40
1234567	10/16/2017	Dr. John Doe	D2391	31	0			\$ 82.40
1234567	11/22/2017	Dr. John Doe	D7140	12				\$ 150.00
1234567	12/17/2017	Dr. John Doe	D2392	14	0	L		\$ 108.00
1234567	12/17/2017	Dr. John Doe	D2392	30	0	В		\$ 108.00
1234567	12/17/2017	Dr. John Doe	D2392	3	M	0		\$ 108.00
1234567	12/17/2017	Dr. John Doe	D2392	5	0	D		\$ 108.00
1234567	12/17/2017	Dr. John Doe	D2393	13	M	0	D	\$ 121.00
1234567	12/17/2017	Dr. John Doe	D2393	4	M	0	D	\$ 121.00

OIG Fraud Hotline: 800-436-6184



Framing the Data


- 1) Summarize the data to reflect every client-provider interaction
- 2) Notate client movement (main component)

Client	Billing Provider	Min Service Date	Max Service Dat	Provider Count
Client A	Provider 1	12/5/2017	1/4/2018	2
Client A	Provider 2	2/7/2018	8/15/2018	2



3) Add additional components


 Did a concerning billing pattern occur subsequent to the switch?



3. Review Findings

-What can the data tell us about dental solicitation from a program perspective?

-Which providers do the data point to as possibly needing a closer review?

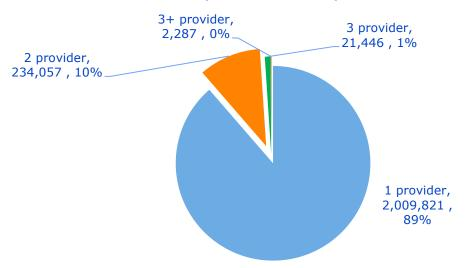



Medicaid Clients

- 2.2 million clients had a general dental service from a dental provider.
- 257,790 (11%) received their services from 2 or more providers.

SFY18 Clients with General Dental Services (n=2,267,611)

OIG Fraud Hotline: 800-436-6184

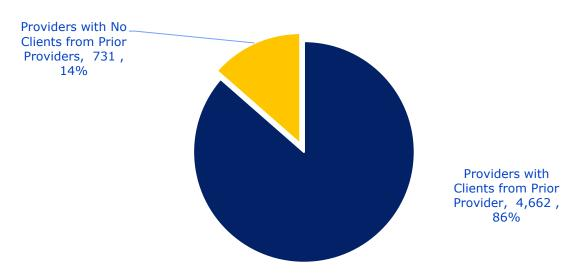





Dental Providers

 4,662 (86%) of providers billed for clients that had received services from another provider earlier that year.

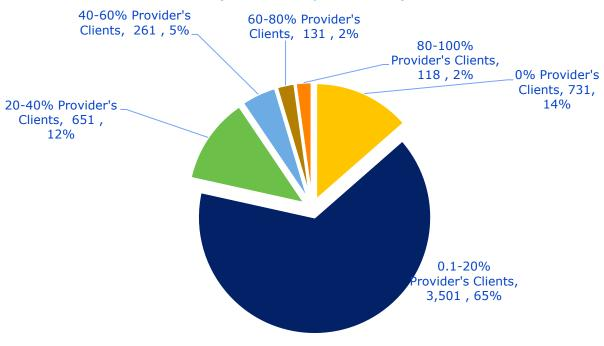
Dental Providers, SFY18 (n=5,393)






Dental Providers

Percentage of Provider's Clients Who Had Previously Received Services from Another Provider (n=5,393 providers)





Findings

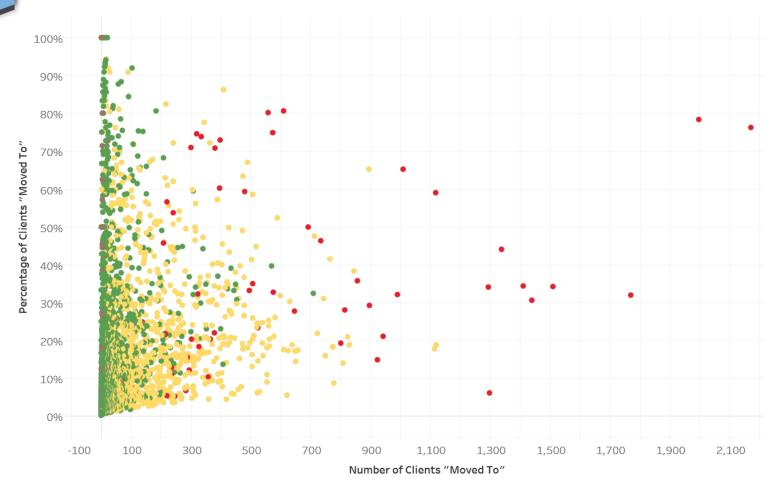
- 11% of client population had a possibility of having switched due to solicitation.
- The 11% of the clients were billed by 86% of the providers.
- Client movement involves a minority of clients yet a majority of providers.


OIG Fraud Hotline: 800-436-6184



Provider Scatterplot

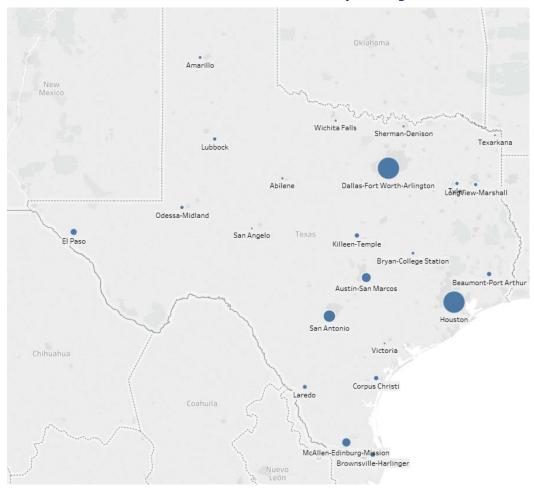
Low, Medium, and High Risk Providers






Provider Scatterplot

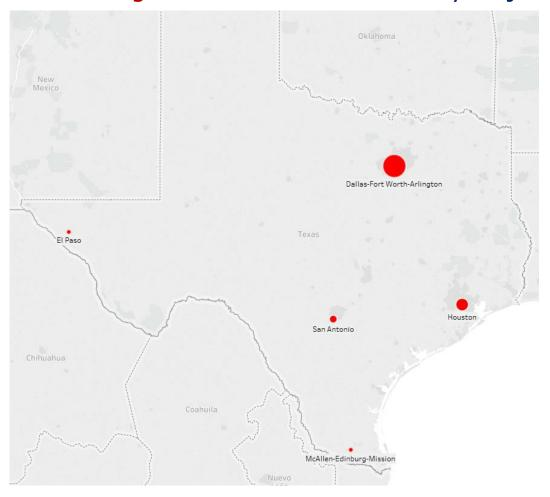
Location of Dental Providers by Major MSA






Provider Scatterplot

Location of High Risk Dental Providers by Major MSA






Findings (continued)

- 1% of provider population had a higher risk score.
 - 85% are group providers
 - 15% are individual providers
 - 60% located in DFW area
 - 15% located in Houston area

OIG Fraud Hotline: 800-436-6184




4. Recommended Actions

-What should we do with the findings?



Recommended Actions

- 1. Present preliminary analysis on dental solicitation to DMOs and dental associations and at Texas Fraud Prevention Partnership DMO meetings.
- 2. Notify providers that solicitation falls under the definition of FWA.
- 3. Review existing policies for excluding providers for confirmed solicitation.



Recommended Actions (cont'd)

- 4. Maintain a working list of retailers and marketers associated with cases of solicitation to target educational messages.
- 5. Dental provider cases under investigation will include a review of whether solicitation may be occurring.
- 6. Fraud Detection Operation (February 2019). Selected 4 high-risk dental provider outliers across 3 MSAs.
- 7. Prioritize outliers, including large dental provider organizations, to serve as potential case leads as investigative resources become available.

OIG Fraud Hotline: 800-436-6184




5. Q&A / Discussion










Review Contributors

Medicaid Program Integrity

- Brian Klozik, Chief of Medicaid Program Integrity
- Steve Johnson, Assistant Deputy Inspector General for Provider Investigations
- Janice Reardon, DDS, Chief Dental Officer
- Sherry Jenkins, RDH, Sr. Dental Analyst

Chief Strategy Office

- Olga Rodriguez, Chief of Strategy and Audit
- Alan Scantlen, Deputy Inspector General for Data and Technology
- Shari Holland, Sr. Policy Advisor
- Nisha Kumaraswamy, Sr. Data Analyst
- Olga Jerman, PhD, Data Analyst



Jonathan Y. O'Reilly, M.A. Director, Fraud Analytics

Email: jonathan.oreilly@hhsc.state.tx.us

To Learn more about the Office of Inspector General:

Website: https://oig.hhsc.texas.gov/

Facebook: www.facebook.com/TxOIG

Twitter: twitter.com/TexasOIG